Gradus Research Company

CHANGES IN CHILDREN'S LIVES DURING THE WAR

Analytical report

April 2022

Gradus Research Company



Data collection method: a survey self-administered via the mobile application.



Target audience of the survey: Ukrainian men and women between the ages of 18 and 60, who live in cities with a population of over 50,000 and have children aged ≤ 18.



Number of successful interviews: 784.

Total number of children: 1179

Total number of respondents (parents): 784



Field period of the survey: April 26 - April 27, 2022.

SAMPLE STRUCTURE

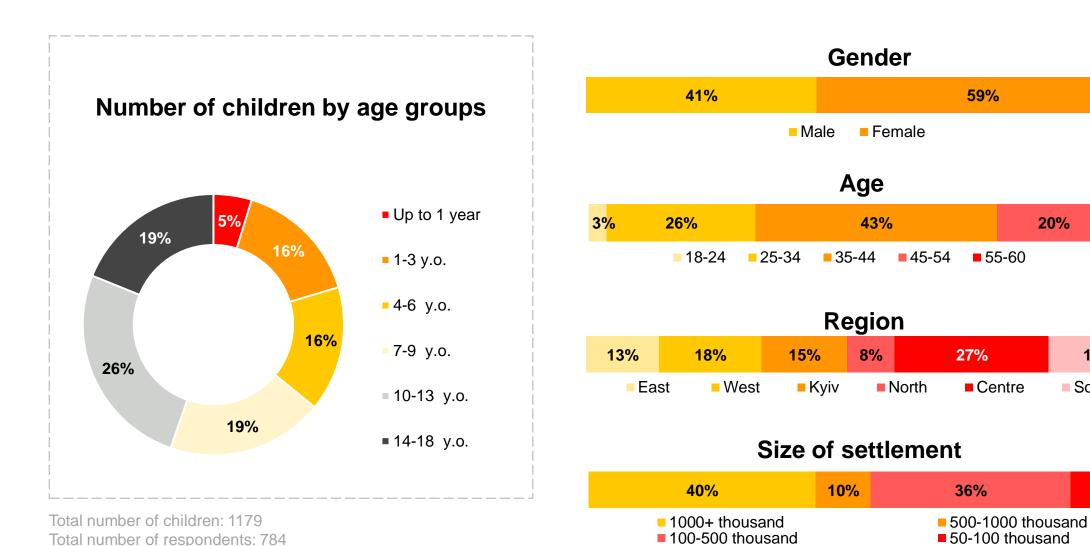


7%

18%

14%

South

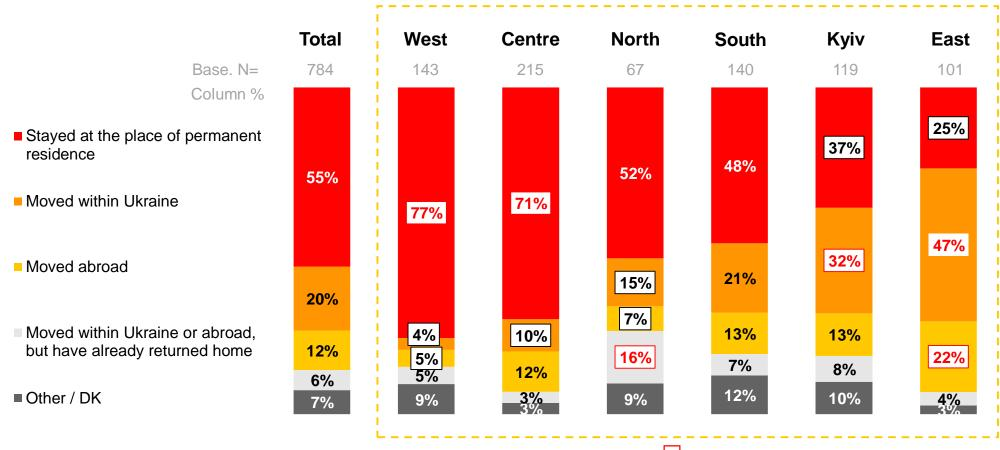


The survey has been conducted by the research company Gradus Research with the method of self-filling of the questionnaire in the mobile application. Online panel of Gradus displays the population structure of cities with more than 50,000 inhabitants aged 18-60 by sex, age, size of the city and region. Field period: April 26-27, 2022. Sample size: 784 respondents (parents); 1179 (children).

MIGRATION DURING THE WAR



The majority remained at their permanent places of residence, but it is mainly due to them residing in regions remote from hostilities. 48-77% of the respondents have left the Eastern, Southern, Northern regions, and Kyiv.

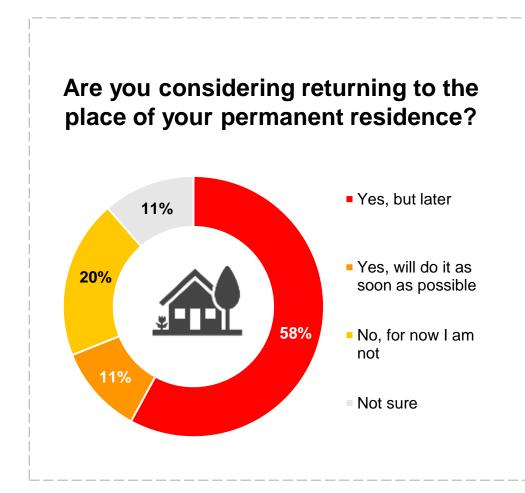


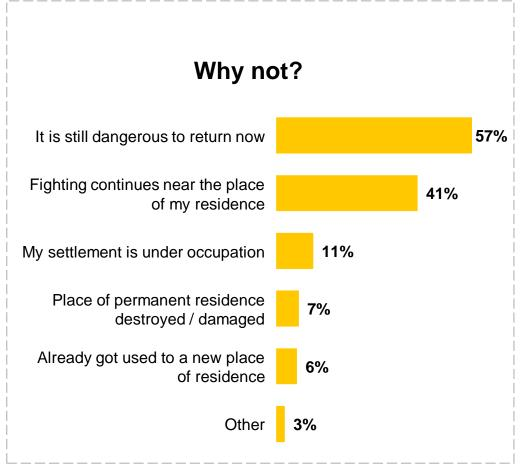
Which of the following statements best suits you and your child, if you take into account the time since the beginning of the full-scale war between Russia and Ukraine?

Statistically significant differences **higher** / **lower**, compared to the total sample.

RETURNING TO THE PLACE OF PERMANENT RESIDENCE







Number of respondents: 248 (those who left their place of residence and have not returned yet)

Number of respondents: 193 (those who left their place of residence and have not returned yet)

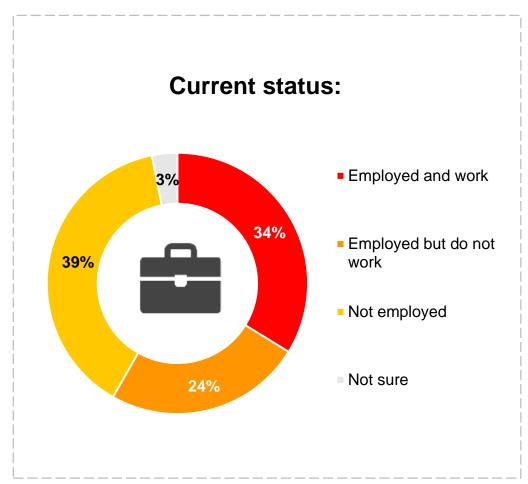
The survey has been conducted by the research company Gradus Research with the method of self-filling of the questionnaire in the mobile application.

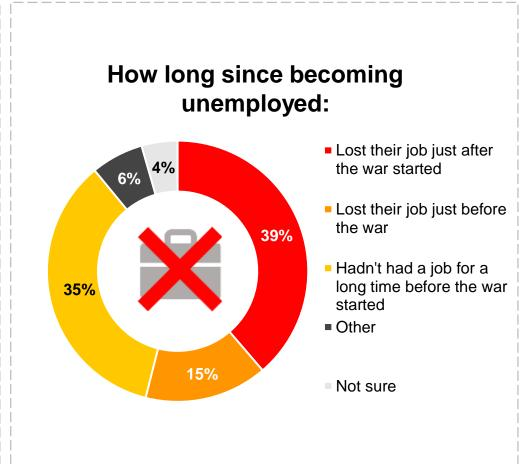
Online panel of Gradus displays the population structure of cities with more than 50,000 inhabitants aged 18-60 by sex, age, size of the city and region.

Field period: April 26-27, 2022. Sample size: 784 respondents (parents); 1179 (children).

EMPLOYMENT STATUS





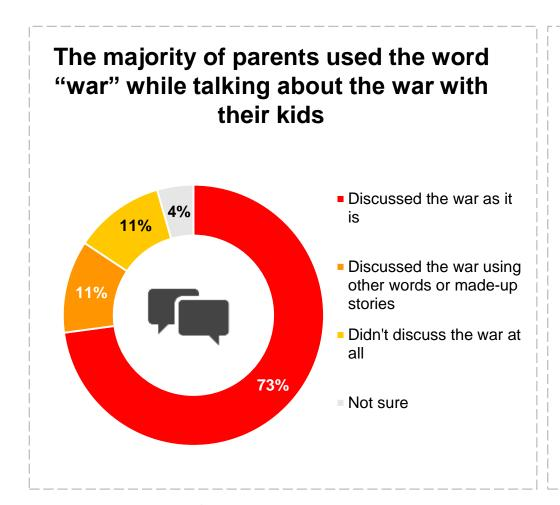


Number of respondents: 784

Number of respondents: 303 (those who are currently unemployed)

TALKING TO CHILDREN ABOUT THE WAR





Why did parents not talk about the war at all or use other words and stories?

Age groups (children)

	Age groupe (ormanor)					
	Total	4-6 y.o.	7-9 y.o.	10-13 y.o.	14-18 y.o	
Column % N=	213	63	52	70	27*	
They tried to protect the child from emotional shock	32%	35%	33%	34%	<mark>22%</mark>	
The child is too young to discuss the war	29%	44%	55%	5%	5%	
There is no need - the child already understands everything	<mark>27</mark> %	4%	15%	50%	46%	
They do not know how to talk to a child about this	14%	18%	<mark>1</mark> 6%	11%	14%	
They are afraid of further questions that they won't be able to answer	9%	18%	7%	2%	10%	
Other reasons	0.3%	1%				
*small number of case						

Number of children aged 4-18 y.o.: 939

Statistically significant differences **higher** / **lower**, compared to the total sample.

Number of children whose parents have not discussed the war with them or discussed the war using other words (by age): 213

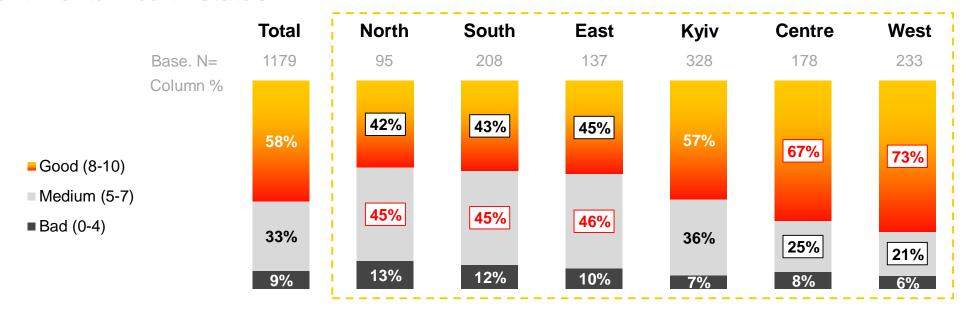
MENTAL HEATH STATUS OF THE CHILDREN



on a scale of 0 to 10*

*assessed by their parents

Current mental health status:

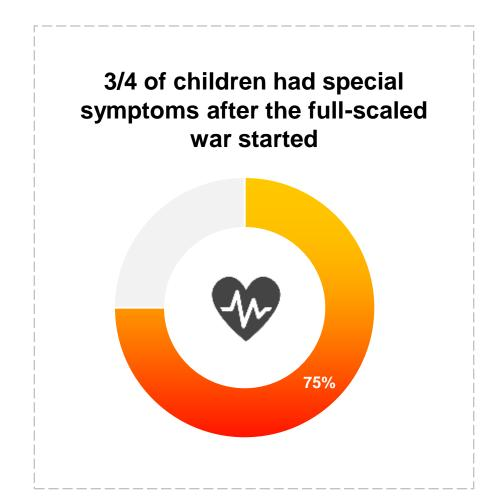


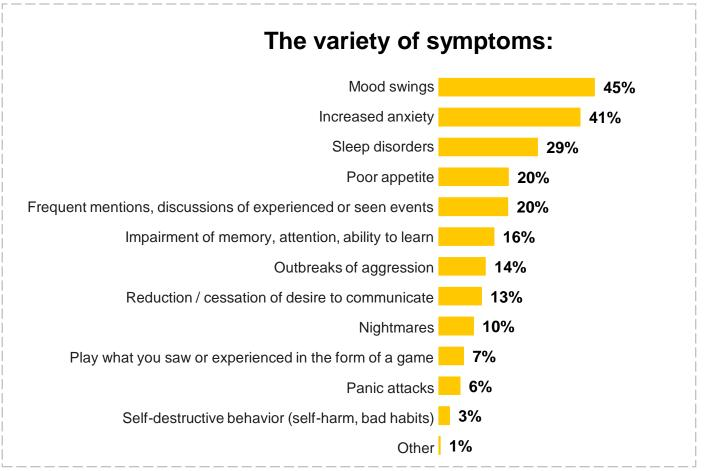
Changes in the mental health status compared to the pre-war period:



HEALTH STATUS: SPECIAL SYMPTOMS





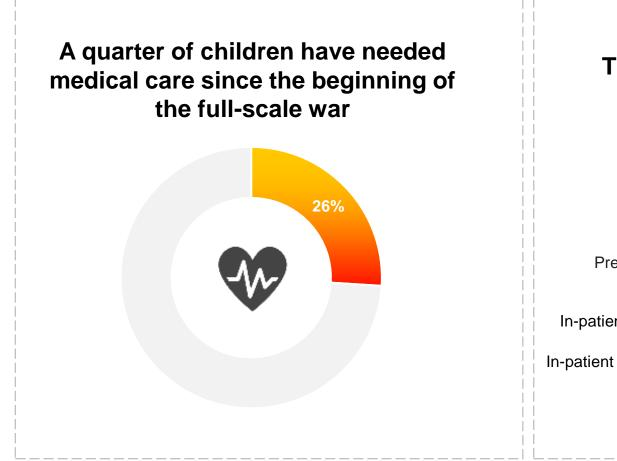


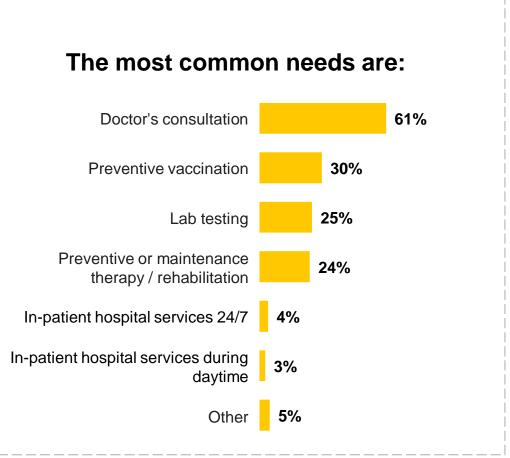
Number of children: 1179

Number of children: 889 (those who had special symptoms \ behavior changes)

MEDICAL SERVICES







Number of children: 1179

Number of children: 309 (those who have needed medical care)

MEDICAL SERVICES

Gradus

NEEDED VS RECEIVED

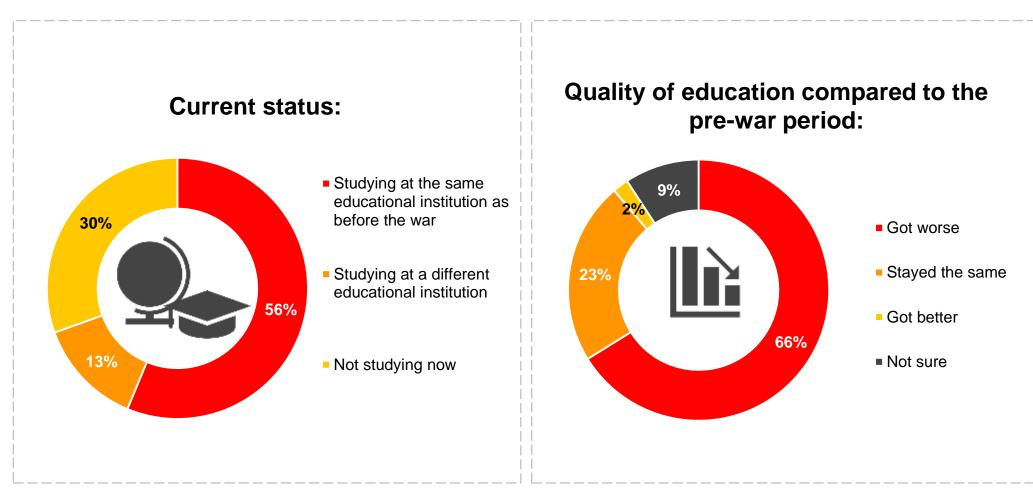
Column %	Total	East	West	Kyiv	North	Centre	South
Base. N=	309	60	39	56	30	57	66
Doctor's consultation	28%	32%	36%	25%	36%	<mark>17%</mark>	27%
Preventive or maintenance therapy / rehabilitation	17%	19%	8 %	18%	11%	7%	29%
Preventive vaccination	<mark>16%</mark>	26%	<mark>14</mark> %	17%	<mark>9</mark> %	<mark>15</mark> %	<mark>12</mark> %
Lab testing	<mark>13</mark> %	10%	20%	19%	<mark>13</mark> %	6%	10%
In-patient hospital services during daytime	20/_	2%	5%	2%	5%	3%	1%
In-patient hospital services 24/7	1%	2%	5%	1%			
Other	3%	12%		4%		1%	1%
Everything managed to receive	40%	19%	37%	40%	53%	55%	41%

Number of children: 309 (those who needed medical care)

Statistically significant differences **higher / lower**, compared to the total sample.

SCHOOLING STATUS





Number of children aged 4-18 y.o.: 939

Number of children aged 4-18 y.o. who are currently studying: 652

CHILDREN'S NEEDS DURING THE WAR



Column %	Total	East	North	Kyiv	South	Centre	West
Base. N=	1179	137	95	178	208	328	101
Setting up the educational process	34%	45%	45%	39%	29%	37%	20%
Money	25%	34%	25%	24%	27%	20%	24%
Clothes, shoes	20%	41%	36%	18%	15 <mark>%</mark>	<mark>16%</mark>	12%
School supplies	11%	31%	18%	<mark>9</mark> %	<mark>9</mark> %	6%	6 %
Psychological support	10%	16%	20%	17%	8 %	7 %	5%
Water, food	7 %	14 %	14 %	<mark>8</mark> %	6 %	4%	6 %
Housing	6 %	18%	7 %	<mark>9</mark> %	<mark>8</mark> %	1%	2%
Medical aid	5%	14 %	3%	<mark>7</mark> %	5%	2%	3%
Hygiene products	5%	15 %	12 %	4%	5%	2%	4%
Medicine	5%	<mark>9</mark> %	18%	4%	7 %	2%	2%
Toys	11%	27%	17%	<mark>11</mark> %	5%	7 %	11%
Other	1%	1%	0.4%	0.4%	2%	1%	0.4%
My child has everything they need	27%	14 %	18%	20%	20%	28%	48%

Statistically significant differences **higher** / **lower**, compared to the total sample.

Gradus Research Company





